

Available online at www.sciencedirect.com



JOURNAL OF ENVIRONMENTAL SCIENCES ISSN 1001-0742 CN 11-2629/X www.jesc.ac.cn

Journal of Environmental Sciences 20(2008) 739-744

Effects of metal lead on growth and mycorrhizae of an invasive plant species (Solidago canadensis L.)

YANG Ruyi^{1,2}, YU Guodong¹, TANG Jianjun^{1,*}, CHEN Xin^{1,*}

College of Life Sciences, Zhejiang University, Hangzhou 310058, China. E-mail: chenxinlab@zju.edu.cn
College of Environmental Sciences, Anhui Normal University, Wuhu 241003, China

Received 16 August 2007; revised 16 November 2007; accepted 29 November 2007

Abstract

It is less known whether and how soil metal lead (Pb) impacts the invasion of exotic plants. A greenhouse experiment was conducted to estimate the effects of lead on the growth and mycorrhizae of an invasive species (*Solidago canadensis* L.) in a microcosm system. Each microcosm unit was separated into HOST and TEST compartments by a replaceable mesh screen that allowed arbuscular mycorrhizal (AM) fungal hyphae rather than plant roots to grow into the TEST compartments. Three Pb levels (control, 300, and 600 mg/kg soil) were used in this study to simulate ambient soil and two pollution sites where *S. canadensis* grows. Mycorrhizal inoculum comprised five indigenous arbuscular mycorrhizal fungal species (*Glomus mosseae*, *Glomus versiform*, *Glomus diaphanum*, *Glomus geosporum*, and *Glomus etunicatum*). The ¹⁵N isotope tracer was used to quantify the mycorrhizally mediated nitrogen acquisition of plants. The results showed that *S. canadensis* was highly dependent on mycorrhizae. The Pb additions significantly decreased biomass and arbuscular mycorrhizal colonization (root length colonized, RLC%) but did not affect spore numbers, N (including total N and ¹⁵N) and P uptake. The facilitating efficiency of mycorrhizae on nutrient acquisition was promoted by Pb treatments. The Pb was mostly sequestered in belowground of plant (root and rhizome). The results suggest that the high efficiency of mycorrhizae on nutrient uptake might give *S. canadensis* a great advantage over native species in Pb polluted soils.

Key words: Solidago canadensis L.; metal lead; mycorrhizae; N and P uptake; Pb accumulation

Introduction

Solidago canadensis L. is one of the most destructive invasive weeds in southeastern China. It is commonly found in moist or dry fields, such as meadows, edges of forests, swamps, clearings, orchards, and roadsides, ponds-surrounding, stream-banks, fencerows and shorelines. Recently, it is considered as a weed in cultivated fields (Guo and Fang, 2003). Numerous evidences suggest that soil N, P and water availability, light, and temperature intensively influence the growth and spread of *S. canadensis* in China (Ruan *et al.*, 2004; Guo, 2005; Huang and Guo, 2005; Lu *et al.*, 2005). However, whether and how heavy metal polluted soil impacts the invasion of *S. canadensis* is poorly known.

Heavy metal contaminated soils are increasing in China in the last two decades due to anthropogenic activities such as mining, smelting, combustion of fossil fuels, and sewage irrigation, and so on (Jin *et al.*, 2005; Li, 2006; Huang *et al.*, 2007; Li *et al.*, 2007; Zhu *et al.*, 2007). Excessive heavy metals not only strongly suppress the growth and development of native species but also decrease the diversity and activity of soil microbial community (Hu *et* al., 2007; Lei et al., 2007; Wang et al., 2007). Arbuscular mycorrhizal fungi (AMF) are one of the most important soil microbes as they form mutualistic association with the majority of terrestrial plants (Smith and Read, 1997) and provide an interacting interface between plant root and soil. AMF promote plant growth, facilitate nutrient uptake, ameliorate tolerance to adverse conditions (Abdalla and Abdel-Fattah, 2000; Thingstrup et al., 2000; Jakobsen et al., 2001; Huang et al., 2002; Kowalchuk et al., 2002; Kaya et al., 2003), and alter heavy metal accumulation of host plants (Meharg and Cairney, 2000; Jamal et al., 2002). Furthermore, as a feedback to plant invasion local AMF communities facilitate or inhibit the establishment and flourish of exotic species (Wolfe and Klironomos, 2005). Philip et al. (2001) reported that AMF changed vegetative and reproductive traits of an exotic species (Lythrum salicaria) in the North America wetlands. Stampe and Daehler (2003) found that AMF significantly affected the invasion process of Bidens pilosa. More importantly, AMF showed a relatively high diversity and played an important role in the establishment of S. gigantean in a heavy metal polluted soil in Northern Italy (Vallino et al., 2006).

In our preliminary experiment we found that *S. canadensis* was a strongly mycorrhizal host (Yang *et al.*, 2007). Here we conducted a greenhouse experiment to quantify

^{*} Corresponding author. E-mail: chandt@zju.edu.cn; chen-tang@zju.edu.cn.

the effects of metal lead on the growth and mycorrhizae of *S. canadensis*. Specific objectives were to examine (1) whether soil Pb depresses growth of *S. canadensis* and formation of mycorrhizae, and (2) whether soil Pb affects the mycorrhizal facilitation on host plant (N and P uptake).

1 Materials and methods

1.1 Soil, mycorrhizal inoculum and plant for the experiment

The soil was collected from a citrus orchard situated at 28°54′N, 118°30′E in Zhejiang Province, southeastern China. It is a clayey red soil, which is equivalent to *Ultisols* in US soil taxonomy, with 70.50% clay, 10.63% silt, 18.79% sand, and pH 4.59 (determined in KCl). The soil contained 34.39 g/kg organic matter, 1.30 g/kg total N, and 0.95 g/kg total P, there were 48.08 mg/kg extractable N, 59.50 mg/kg extractable P, and 208.23 mg/kg extractable K in the soil. Pb concentration in the soil was 23.27 mg/kg.

Five indigenous arbuscular mycorrhizal fungal species (*Glomus mosseae* (BGC501, XJ-01), *Glomus versiforme* (BGC504, BJ08), *Glomus diaphanum* (BGC506, SC05), *Glomus geosporum* (BGC507, GZ01), and *Glomus etunicatum* (BGC505, TW01)) were used in the experiment. The spores were collected from the Glomales Germplasm Bank in China (Institute of Plant Nutrient and Resources, Beijing Municipal Academy of Agriculture and Forestry Science, China). The propagules of *S. canadensis* were collected in the field.

1.2 Experimental design and treatments

This experiment was a partially factorial design with four replicates. Three Pb concentrations (control, 300, 600 mg/kg) were setup in this study to simulate ambient soil and two Pb pollution sites where *S. canadensis* grows. Lead was applied as $Pb(AC)_2 \cdot 2H_2O$ in this experiment.

Special microcosms built with plexi-glass were designed to assess mycorrhizal contribution to N uptake of *S. canadensis* through isolating mycorrhizae from plant roots. Each microcosm (a modification from Hodge *et al.*, 2001; Tu *et al.*, 2006) consists of two compartments (13 cm \times 14 cm \times 15 cm) that are separated by a replaceable mesh (20 µm in diameter, 11.5 cm \times 8.0 cm, Tetko/Sefar mesh, Sefar America, New York, USA). The compartment with the plant and arbuscular mycorrhizal (AM) fungi was called the HOST compartment, and other compartment was the TEST. The mesh allowed AM hyphae but no plant roots to penetrate and obtain nutrients from another side.

Each compartment of the microcosm was filled with 3 kg sterilized quartz sand and soil mixture (2:1, *W/W*). For mycorrhizal microcosms, 50.0 g inoculum of constructed AMF community composed of the five *Glomus* species (equal spore numbers for each species) was incorporated into each HOST compartment. The remaining microcosm (non-mycorrhizal control, NMC) received 100 ml of washing filtrate from 50.0 g AM inoculum (without mycorrhizal spores) and the sterilized leftover of the inoculum to correct the possible difference in the microbial communi-

ty between mycorrhizal and non-mycorrhizal treatments. Four propagules of *S. canadensis* were planted in each HOST compartment after surface disinfected using 3% NaClO twice for 5 min and then rinsed with distilled water.

The microcosms were covered with aluminum foil to minimize the growth of algae. Full strength of Hoagland's nutrient solution (Hoagland and Arnon, 1950) was added every two months to keep normal growth of host plant. The microcosms were arranged in the greenhouse in a completely randomized design and watered daily to keep a constant water capacity.

The ¹⁵N tracer was introduced to quantify mycorrhizally-mediated N uptake two weeks before harvesting. The ¹⁵N tracer was injected uniformly as ¹⁵N-enriched mineral N ($(NH_4)_2SO_4$, 99.7% atom ¹⁵N) in DI water at a rate of 3.0 mgN/kg soil into each TEST compartment.

1.3 Collection of plant and soil samples

Plants were harvested at maturity (7 months after seedling). Roots and rhizomes (below-ground sample) were cleaned with tap water and separated from shoots (above-ground sample).

Half of each root sample was fixed in FAA (37% formaldehyde/glacial acetic acid/50% ethanol, 9:0.5:0.5, V/V/V) for quantification of AM fungal colonization (root length colonized, RLC%). The remaining sample and rhizomes were oven-dried (80°C for 48 h) and weighed. Shoots were oven-dried at 65°C for 48 h and weighed.

Soil samples was collected from both HOST and TEST compartments, transported to the laboratory and stored in the refrigerator at 4°C until further analysis.

1.4 Measurements

Root samples were stained with acid fuchsin in lactoglycerol (modified from Koske and Gemma, 1989) and mycorrhizal colonization was quantified from 200 root fragments using the gridline intersect method (Giovannetti and Mosse, 1980) under a stereomicroscope at 10× magnification. Spores were separated from the soil using wet sieving method (Gerdemann and Nicolson, 1963) and spore numbers of each species was counted according to spore morphology (Guo and Bi, 1989).

A subsample (10.0 g) of each dried shoot sample was ground using a stainless steel micronizing miller. Shoot N concentration and N isotope ratios (¹⁴N and ¹⁵N) were determined using a continuous flow isotope ratio mass spectrometer (CF-IRMS, Thermo Finnigan DELTA Plus, USA). Sample ¹⁵N (%) was converted to excess N isotope (mg) based on the atom ratio of atmospheric N. Sample ¹⁵N content was then calculated from fractional abundance (¹⁵N/(¹⁴N+¹⁵N)) and total N content (Hu *et al.*, 2001). Total ¹⁵N in shoot biomass was defined as the ¹⁵N excess, and the amount of plant ¹⁵N uptake mediated by mycorrhizae was calculated by ¹⁵N in mycorrhizal samples.

The oven-dried root and rhizome samples were milled with the same method as the above. The fine-ground samples were dried to ash at 600°C for 2 h, then dissolved in 1:1 nitric acid (Lu *et al.*, 2000). Pb concentration in the solutions extracted from plant materials (recovery rate 99.5%) was analyzed by flame atomic absorption spectroscopy (FAAS) (Model AA-6650, Shimadzu, Japan).

The above- and below-ground P concentrations were measured spectrophotometrically (UV-1600 spectrophotometer, Beijing, China) according to the method by Murphy and Riley (1962).

The available P in TEST soil was extracted with dilute hydrochloric acid (0.05 mol/L HCl) and sulfuric acid (0.025 mol/L H_2SO_4) (Olson and Sommers, 1982) and determined using the molybdate blue ascorbic acid method.

1.5 Data analysis

Mycorrhizal colonization was arcsine-square root transformed whereafter normalty and homoscedasticity test were performed prior to any treatment. Comparison between control and NMC was conducted using *t*-test. The rest data were submitted to one-way ANOVA with SPSS 10.0 for Windows software (SPSS Inc., Standard Version). LSD was performed for comparisons of means derived from control and Pb treatments at a significant level of 0.05.

2 Results

2.1 Mycorrhizal colonization and spore number

Almost no colonization was found in NMC (< 0.1%). Pb significantly decreased mycorrhizal colonization, but no difference was found between the two Pb treatments (Fig.1). Arbuscular mycorrhizal fungi (AMF) responded differently in spore numbers to Pb additions however no significant changes were detected between control and Pb treatments (Fig.2).

2.2 Biomass

60

50

40

30

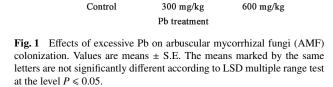
20

10

0

Colonization (%)

Compared to non-mycorrhizal control (NMC), mycorrhizae increased above- and below-ground biomass of *S. canadensis* by 30.61% and 35.90%, respectively (P < 0.05). The treatment of 300 mg/kg Pb decreased above-



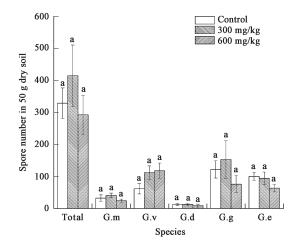


Fig. 2 Effects of excessive Pb on total spore numbers and individual species spore numbers. The means marked by the same letters are not significantly different according to LSD multiple range test at the level $P \le 0.05$. G.m. *Glomus mosseae*; G.v. *Glomus versiform*; G.d. *Glomus diaphanum*; G.g. *Glomus geosporum*; G.e. *Glomus etunicatum*.

ground biomass by 16.56% (P < 0.05) and treatment of 600 mg/kg Pb decreased above- and below-ground biomass by 31.22% and 28.26%, respectively (P < 0.05, Fig.3).

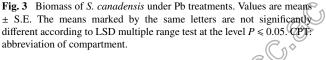
2.3 Shoot biomass ¹⁵N and biomass N

No significant difference was detected between control and Pb treatments for shoot total N and mycorrhizally mediated ¹⁵N uptakes of *S. canadensis* (Fig.4).

2.4 Biomass P and soil soluble P in TEST compartment

Compared to NMC, mycorrhizae increased above- and below-ground P uptake by 44.18% (P < 0.05) and 27.25% (P > 0.05), respectively. However, Pb treatments did not significantly affect P uptake compare to control (Fig.5). Compared to NMC, soil soluble P in TEST compartment of control decreased by 5.18% (P > 0.05). Pb treatments decreased soluble P in TEST soil by 11.58% (P > 0.05) and 17.95% (P < 0.05), respectively, compared to control (Fig.6).

35 Control 🛿 300 mg/kg 600 mg/kg 30 h 25 Biomass (g/CPT) 20 15 10 5 0 Above-ground Below-ground Sampling position



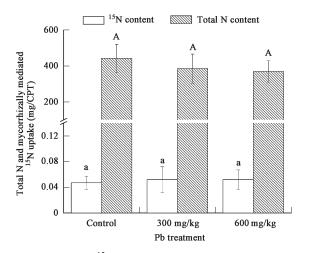


Fig. 4 Total N and ¹⁵N contents (minus values in non-mycorrhizal control, NMC) in the shoots under Pb treatments. Values are means \pm S.E. The means marked by the same letters are not significantly different according to LSD multiple range test at the level $P \le 0.05$.

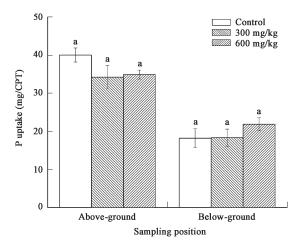


Fig. 5 Biomass P of above-ground and below-ground under Pb treatments. Values are means \pm S.E. The means marked by the same letters are not significantly different according to LSD multiple range test at the level $P \leq 0.05$.

2.5 Pb accumulation

Pb accumulations of *S. canadensis* in NMC and control were very low. Pb treatments significantly increased aboveand below-ground Pb concentrations compared to control (Fig.7). Pb was mostly sequestered in below-ground and the Pb concentration ratio of below-ground to aboveground was 31.07 for 300 mg/kg Pb treatment and 110.70 for 600 mg/kg Pb treatment, respectively.

3 Discussion

3.1 Effects of AMF inoculation on S. canadensis

Many experiments have well illuminated the correlation between the occurrence of exotic plant invasion and soil abiotic characteristics (Brooks, 2003; Hawkes *et al.*, 2005; Lindsay and French, 2005; Kalkhan *et al.*, 2007; Siemann and Rogers, 2007). However, whether soil microbes contribute to the prevalence of *S. canadensis* in China is poorly understood. We estimated the effect of the most important

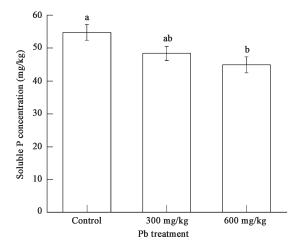


Fig. 6 Soil soluble P in TEST compartment under Pb treatments. Values are means \pm S.E. The means marked by the same letters are not significantly different according to LSD multiple range test at the level $P \leq 0.05$.

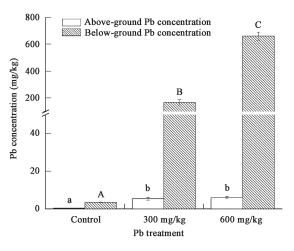


Fig. 7 Pb accumulation in above-ground and below-ground of *S. canadensis* under Pb treatments. Values are means \pm SE. The means marked by the same letters are not significantly different according to LSD multiple range test at the level $P \le 0.05$.

soil microbial functional group, AMF, on the growth and nutrient uptake of *S. canadensis* through microcosm experiment. The result revealed that high AMF colonization (45.28%) conferred great benefit on *S. canadensis*. The biomass enhancement was probably due to the facilitation of AMF on mineral nutrient acquisition such as N and P. Although shoot total N uptake was the same between control and NMC, mycorrhizally mediated ¹⁵N and P uptake were increased significantly by AMF inoculation. Since the importance of AMF in exotic invasion has been explicitly illustrated (Callaway *et al.*, 2001, 2004; Klironomos, 2002) the benefit from AMF might be a potential mechanism for *S. canadensis* to be a successful invader in China.

3.2 Effects of Pb on growth and mycorrhizae of S. canadensis

Anthropogenic disturbances decrease the stability of ecosystems and in turn increase the possibility of invasion (Hobbs, 1992; Rodgers and Parker, 2003; Chown et

al., 2005; Liu et al., 2005). Since excessive Pb strongly suppressed the majority of native plants, whether Pb contaminated soils were more vulnerable than ambient environment to invasion would depend on how S. canadensis responded to Pb additions. The results showed that growth and mycorrhizal colonization of S. canadensis were significantly inhibited by Pb contamination. However, the growth inhibition was more likely to be resulted from high Pb accumulation (Fig.7) rather than decreased mycorrhizal colonization. It is well known that the greatest benefit from AMF is the facilitation on nutrient uptake. Whereas N (including shoot total N and mycorrhizally mediated ¹⁵N) and P uptakes were not changed (Figs.4 and 5) in Pb treatments compared to control. If take biomass into account, N and P concentrations were both significantly increased by Pb treatments (data not shown). Andrade et al. (2004) also found that P concentration of soybean was increased by Pb addition. It is assumed that P plays an important role in the process of heavy metal phytotoxicity detoxification and provision of metabolic energy (Patra et al., 2004). Mycorrhizally mediated ¹⁵N provided direct evidence that facilitation of AMF on N uptake was not susceptible to Pb treatments. Furthermore, the depletion of soluble P in TEST compartment, which reflected the magnitude of P uptaken by mycorrhizal hyphae, increased under Pb treatments (Fig.6). This means that Pb treatments motivate the facilitating function of AMF on P uptake.

Pb was mostly sequestered in below-ground (root and rhizome), which could have something to do with mycorrhizae. Glomalin, a kind of glycoprotein produced by AMF hyphae, was found to effectively sequester heavy metals (González-Chávez *et al.*, 2004). However, the high Pb accumulated in below-ground and rhizospheric soil could in turn subsequently affect colonizing process (such as spore germination) and formation of mycorrhizae. Unlike mycorrhizal colonization, individual spore numbers showed various responses to Pb treatments although no pronounced difference was found (Fig.2). Considering the low colonization, Pb treatments did not impact or even stimulate sporulation of AMF compared to control.

The invasibility of a recipient ecosystem depends on the stability of itself and the superiority of exotic species to native species based on their responses to the given environment. Funk and Vitousek (2007) found that high resource-use efficiency posed a great advantage for invaders to outperform native species in resource-limiting environments. Actually, it is also the case for a stress environment such as Pb polluted soil. Although growth and mycorrhizal colonization were decreased, nutrient acquisition was not changed and the facilitating efficiency of mycorrhizae even increased in Pb treatments. This undoubtedly increased the invasive ability of *S. canadensis*.

4 Conclusions

Our results suggest that *S. canadensis* is highly dependent on mycorrhizae, and the facilitating efficiency on nutrient uptake is promoted by Pb treatments, which might have important implications for *S. canadensis* to invade such polluted environments.

Acknowledgements

This work was supported by the National Basic Research Program (973) of China (No. 2006CB100206) and the Zhejiang Provincial Natural Science Foundation of China (No. R505024, Y307418).

References

- Abdalla M E, Abdel-Fattah G M, 2000. Influence of the endomycorrhizal fungus *Glomus mosseae* on the development of peanut pod rot disease in Egypt. *Mycorrhiza*, 10: 29–35.
- Andrade S A L, Abreu C A, de Abreu M F, Silveira A P D, 2004. Influence of lead additions on arbuscualr mycorrhiza and *Rhizobium* symbioses under soybean plants. *Appl Soil Ecol*, 26: 123–131.
- Brooks M L, 2003. Effects of increased soil nitrogen on the dominance of alien annual plants in the Mojave Desert. J Appl Ecol, 40: 344–353.
- Callaway R M, Newingham B, Zabinski C A, Mahall B E, 2001. Compensatory growth and competitive ability of an invasive weed are enhanced by soil fungi and native neighbors. *Ecol Lett*, 4: 429–433.
- Callaway R M, Thelen G C, Rodriguez A, Holben W E, 2004. Soil biota and exotic plant invasion. *Nature*, 427: 731–733.
- Chown S L, Hull B, Gaston K J, 2005. Human impacts, energy availability and invasion across Southern Ocean Islands. *Global Ecol Biogeogr*, 14: 521–528.
- Funk J L, Vitousek P M, 2007. Resource-use efficiency and plant invasion in low-resource systems. *Nature*, 446: 1079–1081.
- Gerdemann J W, Nicolson T H, 1963. Spores of mycorrhizal *Endogone* species extracted from soil by wet sieving and decanting. *Trans Br Mycol Soc*, 46: 235–244.
- Giovannetti M, Mosse B, 1980. An evaluation of techniques for measuring vesicular-arbuscular mycorrhizal infection in roots. *New Phytol*, 84: 489–500.
- González-Chávez M C, Carrillo-González R, Wright S F, Nichols K A, 2004. The role of glomalin, a protein produced by arbuscular mycorrhizal fungi, in sequestering potentially toxic elements. *Environ Pollut*, 130: 317–323.
- Guo S L, Fang F, 2003. Physiological adaptation of the invasive plant *Solidago canadensis* to environments. *Acta Phytoecol Sin*, 27: 47–52.
- Guo S L, 2005. Solidago canadensis niche and influences of its invasion on plant communities. J Biomath, 20: 91–96.
- Guo X Z, Bi G C, 1989. Mycorrhizae of Forests and the Application. Beijing: China Forestry Publishing House. 1– 305.
- Hawkes C V, Wren I F, Herman D J, Firestone M K, 2005. Plant invasion alters nitrogen cycling by modifying the soil nitrifying community. *Ecol Lett*, 8: 976–985.
- Hoagland D R, Arnon D I, 1950. The water-culture method for growing plants without soil. Circular 347. Agricultural Experiment Station, University of California, Berkeley, USA.
- Hobbs R J, 1992. Disturbance, diversity, and invasion: implications for conservation. *Conserv Biol*, 6: 324–337.
- Hodge A, Campbell C D, Fitter A H, 2001. An arbuscular mycorrhizal fungus accelerates decomposition and acquires nitrogen directly from organic material. *Nature*, 413: 297 299.
- Hu S, Chapin F S III, Firestone M K, Field C B, Chiariello N R,

2001. Nitrogen limitation of microbial decomposition in a grassland under elevated CO₂. *Nature*, 409: 188–191.

- Hu Q, Qi H Y, Zeng J H, Zhang H X, 2007. Bacterial diversity in soils around a lead and zinc mine. *J Environ Sci*, 19(1): 74–79.
- Huang H, Guo S L, 2005. Analysis of population genetic differences of the invasive plant *Solidago canadensis*. *Bull Bot Res*, 25: 197–204.
- Huang Y, Chen Y J, Tao C, 2002. Uptake and distribution of Cu, Zn, Pb and Cd in maize related to metals speciation change in rhizosphere. *Chin J Appl Ecol*, 13: 860–862.
- Huang S S, Liao Q L, Hua M, Wu X M, Bi K S, Yan C Y, Chen B, Zhang X Y, 2007. Survey of heavy metal pollution and assessment of agricultural soil in Yangzhong District, Jiangsu Province, China. *Chemosphere*, 67: 2148–2155.
- Jakobsen I, Gazey C, Abbott L K, 2001. Phosphate transport by communities of arbuscular mycorrhizal fungi in intact soil cores. *New Phytol*, 149: 95–103.
- Jamal A, Ayub N, Usman M, Khan A G, 2002. Arbuscular mycorrhizal fungi enhance zinc and nickel uptake from contaminated soil by soybean and lentil. *Int J Phytoremediat*, 3: 205–221.
- Jin C W, Zheng S J, He Y F, Zhou G D, Zhou Z X, 2005. Lead contamination in tea garden soils and factors affecting its bioavailability. *Chemosphere*, 59: 1151–1159.
- Kalkhan M A, Stafford E J, Woodly P J, Stohlgren T J, 2007. Assessing exotic plant species invasions and associated soil characteristics: A case study in eastern Rocky Mountain National Park, Colorado, USA, using the pixel nested plot design. *Appl Soil Ecol*, 35: 622–634.
- Kaya C, Higgs D, Kirnak H, Tas I, 2003. Mycorrhizal colonization improves fruit yield and water use efficiency in watermelon (*Citrullus lanatus* Thunb.) grown under wellwatered and water-stressed conditions. *Plant Soil*, 253: 287–292.
- Klironomos J N, 2002. Feedback with soil biota contributes to plant rarity and invasiveness in communities. *Nature*, 417: 67–70.
- Koske R E, Gemma J N, 1989. A modified procedure for staining roots to detect VA mycorrhizas. *Mycol Res*, 92: 488–505.
- Kowalchuk G A, De Souza F A, Van Veen J A, 2002. Community analysis of arbuscular mycorrhizal fungi associated with *Ammophila arenaria* in Dutch coastal sand dunes. *Mol Ecol*, 11: 571–581.
- Lei Y B, Korpelainen H, Li C Y, 2007. Physiological and biochemical responses to high Mn concentrations in two contrasting *Populus cathayana* populations. *Chemosphere*, 68: 686–694.
- Li M S, 2006. Ecological restoration of mineland with particular reference to the metalliferous mine wasteland in China: a review of research and practice. *Sci Total Environ*, 357: 38– 53.
- Li M S, LuoY P, Su Z Y, 2007. Heavy metal concentrations in soils and plant accumulation in a restored manganese mineland in Guangxi, South China. *Environ Pollut*, 147: 168–175.
- Lindsay E A, French K, 2005. Litterfall and nitrogen cycling following invasion by *Chrysanthemoides monilifera* spp. rotundata in coastal Australia. *Journal of Appl Ecol*, 42: 556–566.
- Liu J, Liang S C, Liu F H, Wang R Q, Dong M, 2005. Invasive alien plant species in China: regional distribution patterns. *Divers Distrib*, 11: 341–347.
- Lu J Z, Qiu W, Chen J K, Li B, 2005. Impact of invasive

species on soil properties: Canadian goldenrod (*Solidago canadensis*) as a case study. *Biodivers Sci*, 13: 347–356.

- Lu R K, 2000. Method of Soil Chemistry Analysis. Beijing: Chinese Agricultural Science and Technology Publishing House. 146–149.
- Meharg A A, Cairney J W G, 2000. Co-evolution of mycorrhizal symbionts and their hosts to metal-contaminated environments. Adv Ecol Res, 30: 69–112.
- Murphy J, Riley J P, 1962. A modified single solution method for the determination of phosphate in natural waters. *Anal Chim Acta*, 27: 31–36.
- Olsen S R, Sommers L E, 1982. Phosphorus. In: Methods of Soil Analysis (Page A. L., Miller R. H., Keeney D. R., eds.). Part II: Chemical and Microbiological Properties (2nd ed.). Madison, Wisconsin: American Society of Agronomy Monograph No.9. 403–430.
- Patra M, Bhowmik N, Bandopadhyay B, Sharma A, 2004. Comparison of mercury, lead and arsenic with respect to genotoxic effects on plant systems and the development of genetic tolerance. *Environ Exp Bot*, 52: 199–223.
- Philip L J, Posluszny U, Klironomos J N, 2001. The influence of mycorrhizal colonization on the vegetative growth and sexual reproductive potential of *Lythrum salicaria* L. *Can J Bot*, 79: 381–388.
- Rodgers III J C, Parker K C, 2003. Distribution of alien plant species in relation to human disturbance on the Georgia Sea Islands. *Diversity and Distribution*, 9: 385–398.
- Ruan H G, Wang J, Lu H M, Tang G M, Pu Z M, 2004. Study of the biological characteristics of *Solidago canadensis*. J Shanghai Jiaotong Univ (Agric Sci), 22: 192–195.
- Siemann E, Rogers W E, 2007. The role of soil resources in an exotic tree invasion in Texas coastal prairie. *J Ecol*, 95: 689– 697.
- Smith S E, Read D J, 1997. Mycorrhizal Symbiosis. San Diego, CA, USA: Academic Press.
- Stampe E D, Daehler C C, 2003. Mycorrhizal species identity affects plant community structure and invasion: A microcosm study. *Oikos*, 100: 362–372.
- Thingstrup I, Kahiluoto H, Jakobsen I, 2000. Phosphate transport by hyphae of field communities of arbuscular mycorrhizal fungi at two levels of P fertilization. *Plant Soil*, 221: 181– 187.
- Tu C, Booker F L, Watson D M, Chen X, Rufty T W, Shi W, Hu S J, 2006. Mycorrhizal mediation of plant N acquisition and residue decomposition: Impact of mineral N inputs. *Global Change Biol*, 12: 793–803
- Vallino M, Massa N, Lumini E, Bianciotto V, Berta G, Bonfante P, 2006. Assessemnt of arbuscular mycorrhizal fungal diversity in roots of *Solidago gigantean* growing in a polluted soil in Northern Italy. *Environ Microbiol*, 8: 971–983.
- Wang Y P, Shi J Y, Wang H, Lin Q, Chen X C, Chen Y X, 2007. The influence of soil heavy metals pollution on soil microbial biomass, enzyme activity, and community composition near a copper smelter. *Ecotox Environ Safe*, 67: 75–81.
- Wolfe B E, Klironomos J N, 2005. Breaking new ground: soil communities and exotic plant invasion. *Bioscience*, 55: 477–487.
- Yang R Y, Tang J J, Yang Y S, Chen X, 2007. Invasive and noninvasive plants differ in response to soil heavy metal lead contamination. *Bot Stud*, 48: 453–458.
- Zhu Y G, Wang L, Wang Z J, Christie P, Bell J N B, 2007. China steps up its efforts in research and development to combat environmental pollution. *Environ Pollut*, 147: 301–302.